





Home Learning Activities w.b. 01.06.2020

Year 2

Welcome back to the second half of our Summer Term!

I hope you have all had a chance to relax over the half term holiday and are now raring to go with some more exciting home learning activities. I hope you enjoyed completing some of your half term fun challenges!

If we were in class together our topic over this half term would have been 'Oh, I do like to be beside the seaside' so we aren't going to change anything apart from you will be completing the tasks while you're at home with your grown-ups.

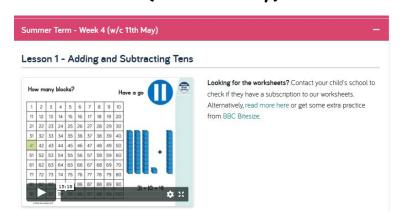
You will find some Maths and English ideas here and I will continue to post daily challenges linked to other areas of our learning on Class Dojo as I know how much you are enjoying these.

Keep updating your portfolios with your amazing learning and activities. Your hard work and super effort are continuing to make me smile.

Thank you to all of the grown-ups for continuing to support your child's learning at home.

Maths -

Lots of you are continuing to follow the lessons on White Rose Maths Home Learning and have completed lots of the activities so far. This week use **Summer**Term Week 4 (w.c 11th May) from the website.



You will be focusing on adding and subtracting tens, adding 2-digit numbers, subtracting 2-digit numbers and number bonds to 100. On Friday there are some

challenges for you to complete. The most suitable questions for Year 2 are 1, 2 & 3. But why don't you work with your family on the rest of the problems. Do as many as you can! Help each other out. You can even download a certificate to show how many challenges you have completed.



https://whiterosemaths.com/homelearning/year-2/

THIS LINK WILL TAKE YOU TO THE MAIN PAGE FOR YEAR 2 HOME LEARNING SO YOU WILL NEED TO SCROLL DOWN TO SUMMER TERM WEEK 4.


If you find anything tricky ask your grown up to help or use some practical resources to help you.

GROWN UPS - THE WORKSHEETS ARE NOT AVAILABLE ON THE WEBSITE ANYMORE BUT I WILL SEND YOU THESE VIA MESSAGE ON CLASS DOJO. IF ANYONE NEEDS SHEETS FROM DIFFERENT WEEKS THEN PLEASE LET ME KNOW AND I WILL SEND THESE.

Remember to keep using Times Tables Rock Stars and Numbots to keep your brain busy and active.

English - The Lighthouse Keeper's Lunch

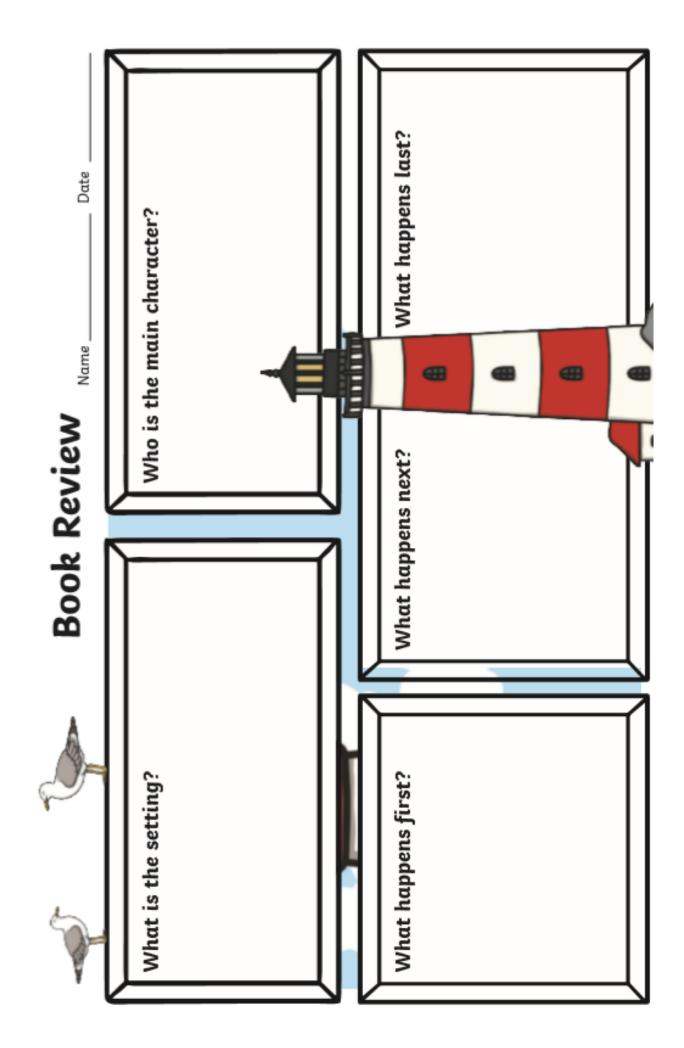
This week we are reading the story 'The Lighthouse Keeper's Lunch'. Below you will find some activities linked to the story. If you would like to do some different activities linked to the story I would love to see what you have been doing so remember to share your activities on your Class Dojo Portfolio.



English Activities -

- Listen to the story being read with your grown-up at https://www.youtube.com/watch?v=46wCRq50Wwg
 Talk to your grown-ups about the story.
 - o Who were the main characters?
 - o Where was the story set?
 - o What happened in the story?
 - o How did they solve the problem?
 - o Could they have solved the problem another way?
 - What did you like most/least about the story?

The book review below might help you to record your ideas about the story.



 Were there any words in the story that you didn't know the meaning of? Write a list of these words and use a dictionary to find out their meanings. Can you use the word in your own sentence to show that you understand the meaning?



Can you remember the conjunctions we use in Year 2?

and or but so when if

I would like you to write some interesting, extended sentences to say what you would have in your picnic basket.

Examples:

In my picnic basket I would have some delicious, hot sausage rolls that have been freshly made.

I would have crunchy breadsticks in my picnic basket and some dips so I can add some delicious flavour to them.

I would love to have mouthwatering cheese and pickle sandwiches for my picnic that I could share with my brother or sister.

 Why not write a shopping list for all the items you would need to buy for your picnic? Don't forget to use adjectives to describe and create expanded noun phrases.

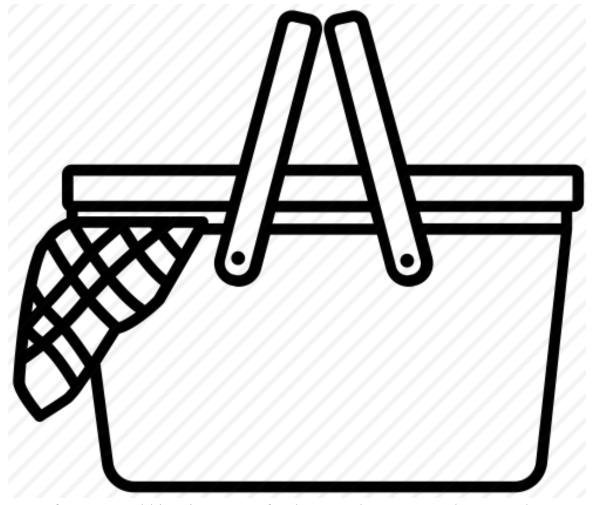
Examples:

Crisps - delicious, crunchy crisps

Cake - sticky, chocolate fudge cake

Juice - freshly squeezed, tasty juice

• Can you design your own disgusting picnic that you could send down from the cottage to the lighthouse?



Don't forget to add labels to your food using adjectives to describe the disgusting foods, e.g. smelly, slimy frog's legs; stinky, mouldy cheese; withered, burnt toast.

 At the end of the week you could write a letter to Mr. Grinling from the greedy seagulls to say how sorry they are for pinching his lunches.
 I have written a letter below as an example and remembered how to make my writing exciting.

Exclamations and Questions
Adverbs and Adjectives
Conjunctions

Dear Mr Grinling,

We are writing to you to say how very sorry we are for pinching your amazingly, delicious lunches that Mrs. Grinling had prepared for you so beautifully and carefully. We were very hungry but didn't think how hungry you would be not having anything to eat all day. What selfish seagulls we are!

Will you forgive us? We promise that we won't pinch your wonderful, tasty meals anymore so you can enjoy them peacefully while you look after your brilliant lighthouse. We have solved our awful problem about being extremely hungry by pinching someone else's appetising lunch from their little boat each day. Do you think this is a good idea? We thought if we are taking someone else's lunch that you would be happier.

I hope you are happier with our new plan because we don't want you to think we are pesky varmints anymore. How awful we felt when we realised how sad you were!

Take care and enjoy your delightful lunches.

The thoughtful seagulls xx



Daily Challenges

I have plenty of exciting challenges that I will add to our Class Story each day linked to other areas of our learning too. If you haven't completed your Design and Technology Project linked to The Lighthouse Keeper's Lunch then you could complete that this week.

The challenges this week will be linked to Science, Geography, Music, Maths and Computing.

<u>Spellings</u>

If you are in Mrs Hunter's Spelling group can you practice reading and spelling these words.
television
treasure
usual
division
vision
pleasure
measure
occasion
usually
leisure
If you are in Miss Nichols' Group can you practice reading and spelling these words?
key
donkey

turkey

monkey

cake

make

bake

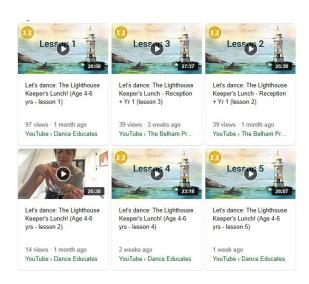
came

I would love to know how you have done on your spelling challenge at the end of the week! Let me know on your Class Dojo Portfolio!

Keep Active

Remember how important it is to keep your bodies active. Keep getting on those trampolines, bikes and scooters. Keep practicing those dance moves, yoga poses and gymnastics. Remember to stay safe!

There are some interesting dance videos linked to the story of The Lighthouse Keeper's lunch online that you could access with your grown-ups.



Daily Lessons are being provided by the BBC which could support your learning and I know some of you have been accessing these with your grown-ups.

Remember if you need any support contact me on Class Dojo.

Please keep updating your portfolios so I can see the lovely things you have been learning and taking part in. Post photos, files or notes to your portfolio on Class Dojo. I'm looking forward to continuing our learning together.

Take care, Stay Safe and keep smiling Year 2!

Mrs Hunter